

Axle configuration DAF Trucks

rigid chassis		LF45	LF55	CF65	CF75	CF85	XF105
FA	4 x 2	•	•	•	•	•	•
FAG	6 x 2				•		
FAN	6 x 2		•		•		
FAR	6 x 2					•	•
FAS	6 x 2				•	•	•
FAT	6 x 4				•	•	
FAD	8 x 4					•	•
FAC	8 x 2						
FAX	8 x 2					•	
FAK	8 x 2						

tractor chassis		LF45	LF55	CF65	CF75	CF85	XF105
FT	4 x 2		•		•	•	•
FTG	6 x 2					•	•
FTP	6 x 2					•	•
FTR	6 x 2						•
FTS	6 x 2						•
FTT	6 x 4					•	•
FTM	8 x 4						•

 steered axle
  driven axle
  trailing axle

DAF Trucks UK

Eastern Bypass

Thame

Oxfordshire

OX9 3FB









Tel: 00 (44) 1844 261111

Fax: 00 (44) 1844 217111

email: dafmarketinguk@daftrucks.com

driven by quality

Cab overview

		Day Cab	Sleeper Cab	Space Cab		Super Space Cab		
LF45								Engine Euro 4 FR103 / 140 hp FR118 / 160 hp FR136 / 185 hp GR165 / 220 hp GR184 / 250 hp
LF55								Engine Euro 4 FR136 / 185 hp GR165 / 220 hp GR184 / 250 hp GR210 / 285 hp
LF55 18t								Engine Euro 4 GR165 / 220 hp GR184 / 250 hp GR210 / 285 hp
CF65								Engine Euro 4 GR165 / 220 hp GR184 / 250 hp GR210 / 285 hp
CF75								Engine Euro 4/5 PR183 / 250 hp PR228 / 310 hp PR265 / 360 hp
CF85								Engine Euro 4/5 MX265 / 360 hp MX300 / 410 hp MX340 / 460 hp MX375 / 510 hp
XF105								Engine Euro 4/5 MX300 / 410 hp MX340 / 460 hp MX375 / 510 hp